

by (s) ignify

LED Driver

Xitanium

Aitailluill

XH190C275V054BSG1

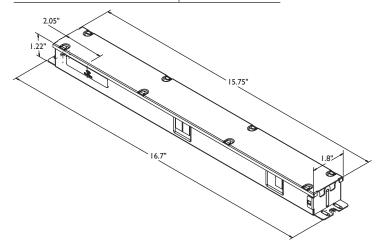
Advance Xitanium LED drivers with SimpleSet technology are designed to give OEMs ultimate flexibility with one driver to serve a complete portfolio. The operating window optimizes coverage for Class 2 in terms of power, output voltage and current. With two independent channels this driver allows the user to get much more than 100W in a compact form factor, while still complying with Class 2 limits. High driver efficiency enables very high system efficacies.

Specifications

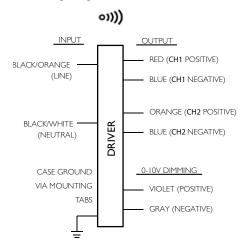
Input Voltage (Vac)	Output Power (W)	Output Voltage (V)	Output Current (A)	Efficiency@ Max Load and 75°C Case	Max Case Temp. (°C)	Input Current (A)	Max. Input Power (W)	THD @ Max Load (%)	Power Factor @ Max Load	Surge Protection (Combi- Wave, KV)	Envir. Protection Rating
347	95W per	95W per 07.54	7.54	90	Life - 85°C	0.61	000	-100/	, O OF		UL damp & dry,
480	channel	27-54	0.1 - 2.75	90.3	UL - 90°C	0.44	220	<10%	>0.95	6	Type HL

Enclosure

	In. (mm)
Case Length (L2)	15.75 (400)
Case Width (W)	1.8 (45.6)
Case Height (H)	1.22 (31)
Mounting Length (M)	16.33 (414.8)
Overall Length (L1)	16.70 (424.2)
Center of SimpleSet Antenna (L3)	2.05 (52)



Wiring Diagram



Driver case must be grounded.

Dimming	Dimming Range (with specified dimmers)	Minimum Output Current (A)	
0-10V Analog Class 1 and 2 Wiring	1% ~ 100%	0.035	







190W 2.75A 0-10V Dimming with SimpleSet 347-480V

Features

- 50,000+ hour lifetime¹
- Programmable output current through SimpleSet
- · Large operating window
- 6kV combi-wave surge rating to comply with ANSI C82.77-5 CAT C low
- Individual AOC setting for each channel

Benefits

- · No need for a step-down transformer.
- High efficiency driver enables a very high efficacy luminaire
- Perfect for wide range of lumen outputs
 12,000 to 24,000 lumens with single driver
- Dual channel allows high power up to 190W with UL Class 2 outputs
- No external surge protection required to pass C82.77-5 CAT C low

Application

- · Linear high-bay fixtures
- · Independent up and down lighting

Electrical Specifications

All the specifications are typical and at 25°C Tcase unless specified otherwise.

Product Data

Order Information		
Full Product Code	XH190C275V054BSG1M (Mid-Pack, Qty/box: 6); (12NC: 929000758413)	
Line Frequency	50/60Hz	
Min. Mains Voltage Operational	312 Vac	
Max. Mains Voltage Operational	528 Vac	
Output Information		
Maximum Open Circuit Voltage	< 60Vdc	
Output Current Ripple (ripple = peak to average / average)	15% max @ max lout	
Output Current Tolerance (in the performance window)	<5%	
Protections	Short Circuit, Open Circuit Protection for LED + and LED - and Temperature Foldback	
Features		
# Of Output Channels	2 Channels of 95W each	
0-10V Dimming	150μA (±3%) source current from driver. See dim curve for detail.	
Minimum Dimming Level Adjustment	1% to 100%, (factory default Min. dim level setting at 5%)	
Dimming Curve Selection (MultiOne)	Linear or Logarithmic	
AOC (Adjustable Output Current)	0.1A-2.75A via SimpleSet (Factory Default at 2.3A)	
Additional SimpleSet Configurable Features	Adjustable Min Dim Level, Adjustable Lumen Output, Adjustable Lumen Output Min, OEM Write Protection, Driver Thermal Limit, Independent Multi-channel AOC	
Environment & Approbation		
Operating Ambient Temp. Range	-40°C to +55°C	
Max Case Temperature (Tcase)	90°C	
Agency Approbations	UL8750, UL1310, UL Listed, CSA	
Electromagnetic Compliance	FCC Title 47 Part 15 Class A	
Audible Noise	<24dB Class A	
Weight	0.991 Kg	
	•	

Advance Xitanium LED drivers are manufactured to engineering standards correlating to a designed and average life expectancy of 50,000 hours
of operation at maximum rated case temperature. Minimum 90% survivals based on MTTF modeling.

190W 2.75A 0-10V Dimming with SimpleSet 347-480V

Electrical Specifications

All the specifications are typical and at 25°C Tcase unless specified otherwise.

0-10V Dimming Curve

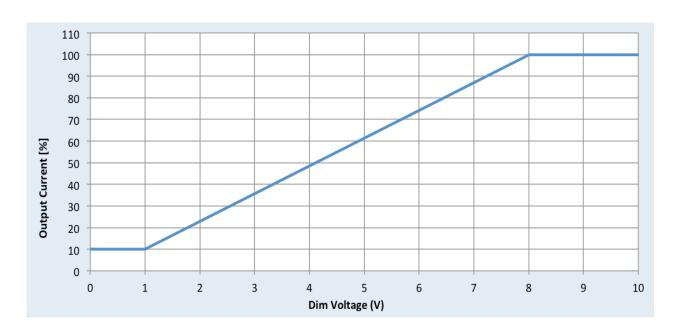
Dimming source current from the driver: 150µA (@ 0<Vdim<8V)

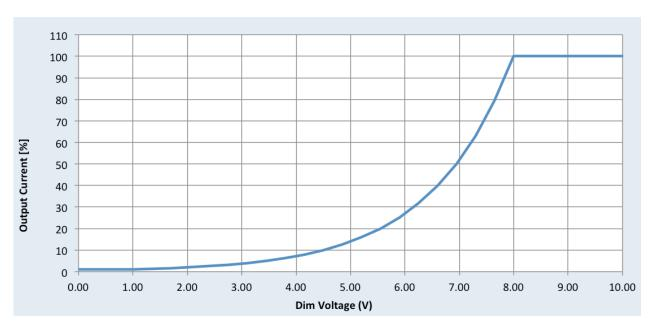
Minimum dim level: 5% of lout setting as default

Maximum output voltage on the dimming wires: 12V

Approved Dimmer List

Manufacturer	Manufacturer Part Number		
Lutron	Visit www.lutron.com/ advance for a list of dimmers (Mark VII) that will work with this driver		
Leviton	IllumaTech IP7 series		
Advance	Sunrise - SR1200ZTUNV		



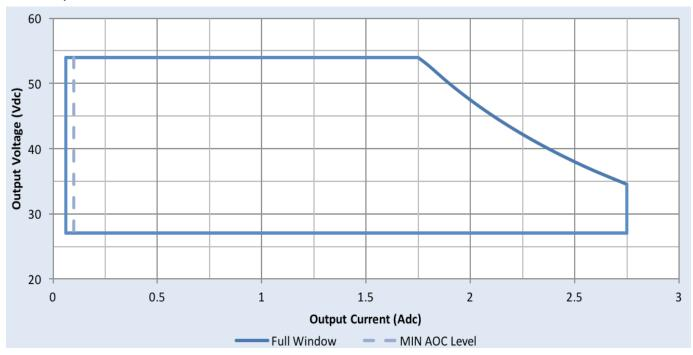


190W 2.75A 0-10V Dimming with SimpleSet 347-480V

Electrical Specifications

All the specifications are typical and at 25°C Tcase unless specified otherwise.

Driver Output Window



Notes

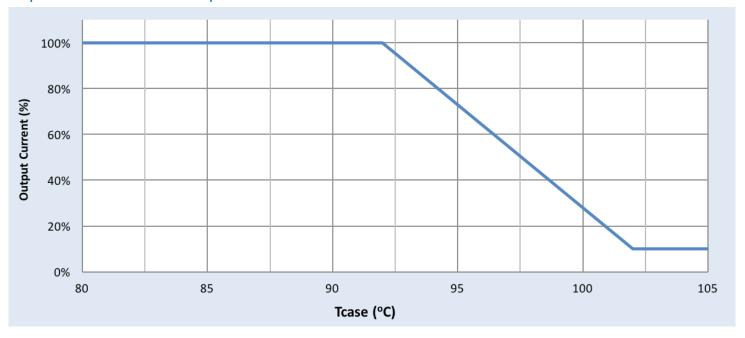
- 1. Factory default output current is 2.3A.
- 2. To get a 100% to 5% dimming range, the output current setting through AOC should be ≥ 700mA (at 5% min dim).
- 3. Factory default minimum dimming level is 5%. This can be adjusted between 1% and 100% using Advance MultiOne.
- 4. See page 7 for Power Factor and Total Harmonic Distortion graphs.

190W 2.75A 0-10V Dimming with SimpleSet 347-480V

Electrical Specifications

All the specifications are typical and at 25°C Tcase unless specified otherwise.

Output Current Vs. Driver Case Temperature



Note

There is ±5°C tolerance on the driver case temperature.

Driver Lifetime Vs. Driver Case Temperature

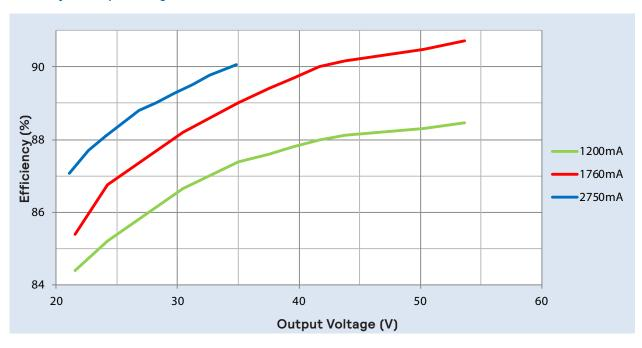


190W 2.75A 0-10V Dimming with SimpleSet 347-480V

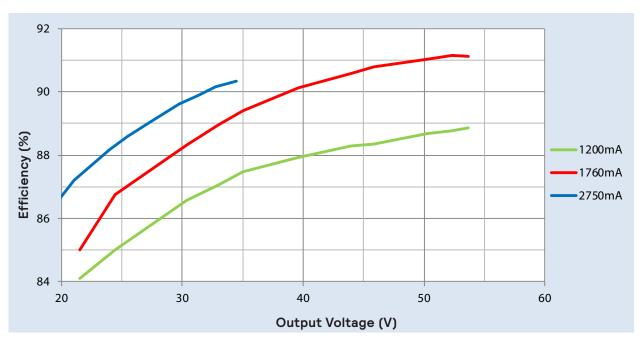
Performance Characteristics

Based on measurements on a typical sample at 75° C case. The accuracy of the measurements is within the tolerance of the measurement instruments.

Efficiency Vs. Output Voltage at 347Vac



Efficiency Vs. Output Voltage at 480Vac

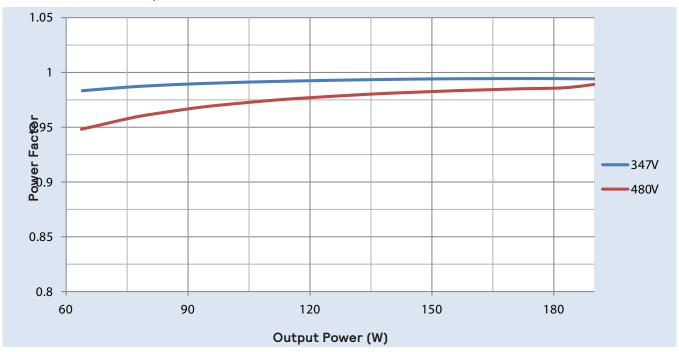


190W 2.75A 0-10V Dimming with SimpleSet 347-480V

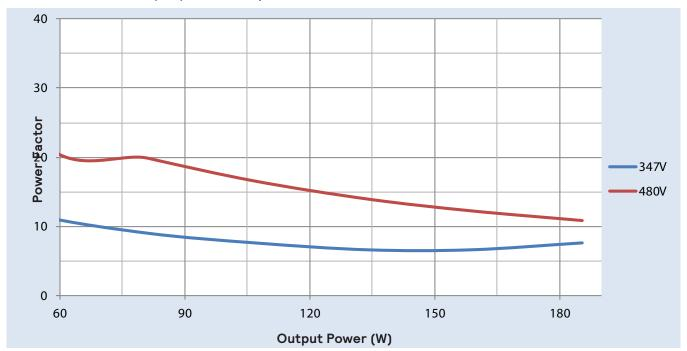
Performance Characteristics

Based on measurements on a typical sample at 75° C case. The accuracy of the measurements is within the tolerance of the measurement instruments.

Power Factor Vs. Total Output Power*



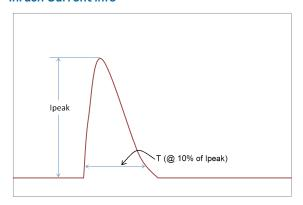
Total Harmonic Distortion (THD) Vs. Total Output Power*



^{*} Power Factor and Total Harmonic Distortion graphs are shown for combined output power of both channels.

190W 2.75A 0-10V Dimming with SimpleSet 347-480V

Inrush Current Info



Vin	Ipeak	T (@ 10% of Ipeak)	
347 Vrms	53 A	240µs	
480 Vrms	75 A	220µs	

Inrush current is measured at peak of the corresponding line voltage. Source impedance per NEMA 410.

Lightning Surge Info

ANSI Surge Type	Differential Mode (L-N)	Common Mode (L-G, N-G, L&N-G)	
1.2/50μs Combination Wave (w/t 2Ω)	6kV	6kV	

Isolation

Isolation	Input	Output	0-10V	Enclosure
Input	NA	2xU+1kV	2.5kV	2xU+1kV
Output	2xU+1kV	NA	2.5kV	2xU+1kV
0-10V	2.5kV	2.5kV	NA	2.5kV
Enclosure	2xU+1kV	2xU+1kV	2.5kV	NA

U = Max. input voltage

